



Security Function

Wireless

Connectivity

Up to 3.5" Customisable

Touch Screen LCD

Mobile Printing

& Scanning

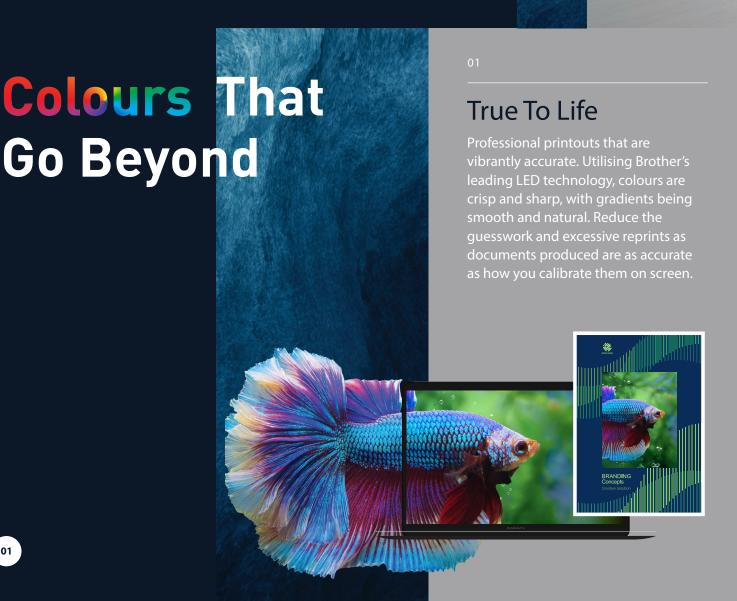
Up to 26ppm (mono/colour) Auto 2-sided

Printing

Colour Printer

Daily documents expressed in incredible hues. Present printouts with vivid accuracy in full detail through Brother's new series of single and multi-functional laser printers.

Designed for the modern office and its workflow, each model in the line-up is crafted with rich utilities and productivity functions that enhance daily operations. Experience colour that is true to life, just as your vision sees it.







03

Fast Prints On Demand

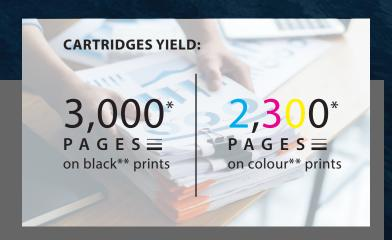


Speed when you need it. Both colour and monochromatic documents print at impressive output speeds on various supported types of media, such as up to 30ppm* for A4 and 31ppm* on letter. Have documents ready in hand on time, as productivity is improved thanks to less time spent waiting.

Meet High Volume Printing Needs

02

Print so much more at a fraction of the cost for greater value overall. Brother's High Yield consumables offer incredibly efficient print usage rates that reduce the need for frequent replacements. Print costs are averaged out over a longer period of time as well, keeping Total Cost of Ownership (TCO) low.



Cost & Resource Saving Prints



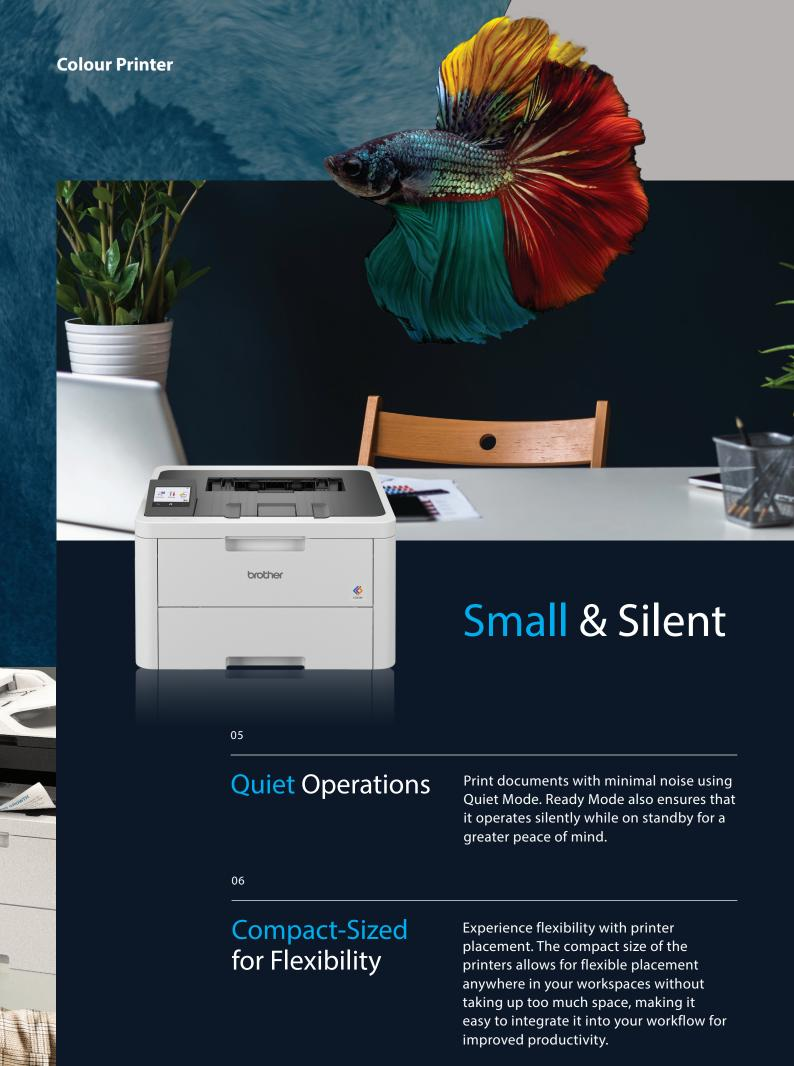
04

Reducing 50 Paper Up To Waste

Print with much less waste. The automatic 2-sided printing* offers up to 50% reduction in paper waste created while printing documents, saving costs in the process.

*For selected models only





Secure your documents with Fuss-free Connectivity



0

Enhanced Sharing Accessibility

Brother's built-in Wi-Fi and Ethernet provide for an effortless experience in sharing your machine with other users on the same network. Its integrated NFC reader** lets authorised users gain access securely by tapping their NFC card.



80

Connectivity for Convenience

Access important documents with greater ease. Print and scan your documents from and to mobile devices with ease by using the Brother Mobile Connect application*. Additional intuitive applications like Brother Apps** and WebConnect** also help to create seamless scanning and printing processes.

* The printer and the application must be on the same network to function properly.** For selected models only.

09

Secure Your Important Documents

Maximum security for documents. The Secure Print function provides a built-in solution for important document security that ensures documents retrieved are not read or copied by unauthorised users without the required four-digit PIN. Documents that are not retrieved are automatically deleted, saving costs while being environmentally friendly.







20.2 kg

Weight w/o Carton, w/ toner/drum

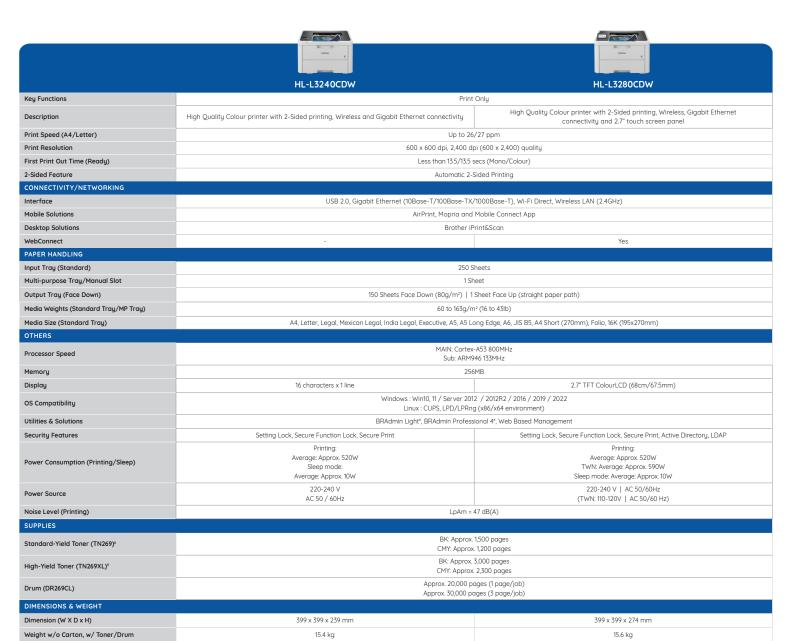




21.9 kg

	DCP-L3560CDW	MFC-L3760CDW	MFC-L8390CDW
Key Functions	Print, Scan and Copy	Print, Scan, (Copy and Fax
Description	Colour LED Multi-Function Centre with Wireless Connectivity, Gigabit Ethernet Connectivity, 2-Sided printing and 3.5" touch screen panel.	High productivity Colour LED Multi-Function Centre with Wireless Connectivity, Gigabit Ethernet Connectivity and 2-Sided printing.	High productivity Colour LED Multi-Function Centre with Wireless Connectivity, NFC, Gigabit Ethernet Connectivity and Automatic 2-Sided Printing and Scanning
Print Speed (A4/Letter)	Up to 26/27 ppm	Up to 26/27 ppm	Up to 30/31 ppm
Print Resolution		600 x 600 dpi, 2,400 dpi (600 x 2,400) quality	
First Print Out Time (Ready)	Less than 13.5/13.5 secs (Mono/Colour)		Less than 12.5/12.5 secs (Mono/Colour)
2-Sided Feature	Automatic 2-Sided Printing		Automatic 2-Sided Printing, Scanning, Copying and Faxing
COPY FUNCTIONS			
Copy Speed (A4/Letter)	Up to 26/27 cpm		Up to 30/31 cpm
Copy Resolution	600 x 600 dpi		
Reduction / Enlargement Ratio	25% - 400% in 1% increments		
Copy Features	N in 1		
SCAN FUNCTIONS			
Scan Speed (Mono/Colour)	27/21 ipm (A4) 29/22 ipm (LTR)		
Scan Technology		IS	Dual CIS
Automatic 2-Sided scanning	- Yes		
Resolution (Optical)	Max 1,200 x 1,200 dpi		
Resolution (Interpolated)	Max 19,200 x 19,200 dpi		
Scan-to Functions	Sharepoint, E-mail, Image, OCR, File, FTP, Network (Windows Only)	Sharepoint, E-mail, Image, OCR, File, FTP, Network (Windows only), USB	Sharepoint, E-mail, Email Server, Image, OCR, File, FTP, SFTP, Network (Windows only), USB
FAX FUNCTIONS			
Modem Speed	- 33,600 bps (Fax)		
Transmission Speed	·	Approx. 2.5 sec. (ITU-T Test Chart, Standard Resolution, JBIG)	
Memory Transmission/Out-of-paper Reception	-	Up to 500 pages (ITU-T Test Chart, Standard Resolution, JBIG)	
Speed Dial	-	300 locations	
Group Dial	-	20 groups	
Broadcasting	- 350 locations		
CONNECTIVITY/NETWORKING			
Interface	USB 2.0, Gigabit Ethernet (10Base-T/100Base-TX/1000Base-T), Wi-Fi Direct, Wireless LAN (2.4GHz) USB 2.0, Gigabit Ethernet (10Base-T/100Base-TX/1000Base-T), Wi-Fi Direct, Wireless LAN (2.4GHz)		
Front USB Direct Print	·	Y	es
Near-Field Connectivity (NFC)			Yes (Card Reader/NFC Shortcut)
Mobile Solutions	AirPrint, Mopria and Brother Mobile Connect		
Desktop Solutions	Brother iPrint&Scan		
Brother's Cloud Apps	Yes		
WebConnect	Yes		
PAPER HANDLING			
Input Tray (Standard)		250 Sheets	
Multi-purpose Tray/Manual Slot	1SI	neet	30 Sheets Envelope: 3 envelopes up to 6mm thick
Output Tray (Face Down)	150 Sheets Face Down (80g/m²) 1 Sheet Face Up (straight paper path)		
Automatic Document Feeder (ADF)	50 Sheets		
Media Weights (Standard Tray/MP Tray)	60 to 163g/m² (16 to 43lb)		
Media Size (Standard Tray)	A4, Letter, Legal, Mexican Legal, India Legal, Executive, A5, A5 Long Edge, A6, JIS B5, A4 Short(270mm), Folio, 16K (195 x 270 mm)		
OTHERS	-		
Processor Speed	Main: Cortex-A53 800MHz Sub: ARM946 133MHz		
Memory	512MB		
Display	3.5" TFT Colour LCD		
OS Compability	Windows: Win10, 11 / Server 2012 / 2012R2 / 2016 / 2019 / 2022 Linux: CUPS, LPD/LPRng (x86/x64 environment)		
Utilities & Solutions	BRAdmin Light*, BRAdmin Professional 4*, Web Based Management		
Security Features	Setting Lock, Secure Function Lock, Secure Print, Active Directory, LDAP		
Power Consumption (Printing/Sleep)	Printing: Average: Approx. 560W Sleep mode : Average: Approx. 10W	Printing: Average: Approx. 560W TWN: Average: Approx. 600W Sleep mode: Average: Approx. 10W TWN: Average: Approx. 7W	Printing: Average: Approx. 620W Sleep mode: Average: Approx. 10W
Power Source	220-240V AC 50/60Hz	220-240V AC 50/60Hz (TWN: 110-120V AC 50/60Hz)	220-240V AC 50/60Hz
Noise Level (Printing)	LpAm = 47 dB(A)	LpAm = 47 dB(A)	LpAm = 48 dB(A)
SUPPLIES			
Standard-Yield Toner (TN269) ⁱⁱ	BK: Approx.1,500 pages CMY: Approx.1,200 pages		
High-Yield Toner (TN269XL)¹	BK: Approx. 3,000 pages CMY: Approx. 2,300 pages		
Drum (DR269CL)	Approx. 20,000 pages (1 page/job) Approx. 30,000 pages (3 page/job)		
DIMENSIONS & WEIGHT			
Dimension (W X D x H)	410 x 444 x 401 mm	410 x 444 x 401 mm	410 x 462 x 401 mm

20.4 kg



*For Window by download only $^{\rm I}$ In accordance with ISO/IEC17991 $^{\rm II}$ In accordance with ISO/IEC 19798



www.brotherearth.com





Brother strongly recommends the use of genuine Brother consumable products only. Benefits include better quality print, greater yields per consumable, protection of your machine from damages and achievement of optimum performance. As a precaution, please note that your machine warranty may not cover any damages arising from the use of non-genuine consumables.